# NOVA Wood meeting and coffee tables



# **FEATURES**

- Easy to assemble and disassemble "metal to metal" construction
- Just one tool for assembling (DIN911 S5)
- Bolted connections (without screws)

# **QUALITY STANDARD**

- LST EN 527-1:2011
- LST EN 527-2:2003
- All desks meet the requirements of the LST EN 527-3:2003 standard

## TECHNICAL INFORMATION

## Tabletop

- 25 mm MFC (melamine) with 2 mm ABS edging;
- 26 mm MDF covered in HPL with sloping painted edges;
- Sloping painted edges: white or black colour;
- The corners of sloping desktop are rounded: R100 mm;
- 10 mm gap between the legs and the desktop.

#### Metal beam

- Metal tube 40x20 mm;
- With welded metal plates for leg fixing;
- Powder coated metal.

# Legs (meeting tables)

- Lacquered and stained natural ash solid wood;
- Glued wood construction;
- With metal inserts for fixing;
- Plastic feet with height levelling (+10 mm).

## Central leg (solid wood leg fixed into metal tube)

- Lacquered and stained natural ash solid wood;
- Glued wood construction;
- With metal inserts for fixing;
- Plastic feet with height levelling (+10 mm);
- Metal tube: 80x40 mm, powder coated metal.


# Legs (coffee tables)

- Lacquered and stained natural ash solid wood;
- Glued wood construction;
- Powder coated metal;
- Plastic feet with height levelling (+10 mm).





# Electrical and cable management



With Götessons power sockets



With insert and Götessons power sockets



With insert and grommets for wire management

#### Inserts

- · Lacquered and stained;
- 25 mm chipboard covered in ash wood veneer with 1.5mm edging (for plain egdes desktops);
- 26mm MDF covered in ash wood veneer with 1.5mm edging (for sloping edges desktops).

#### Grommets

- Lacquered and stained;
- 9mm MDF covered in ash wood veneer with painted edges.

# Cable tray (included)

- Dimensions: 500x100, H=110mm (except for CNM182 and CNM185: 1100x100, H=110 mm);
- Matches the colour of frame.

# Edge type



ABS edge (melamine)



Sloping edge (HPL)

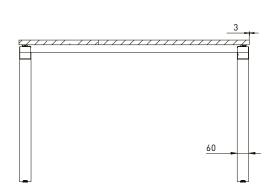
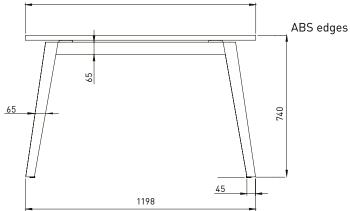


Table with melamine tabletop



1200

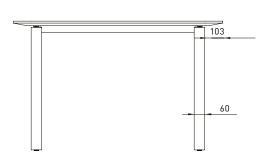
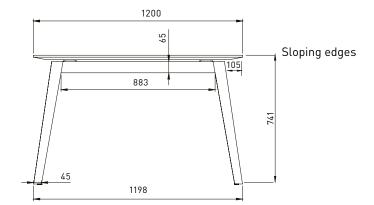
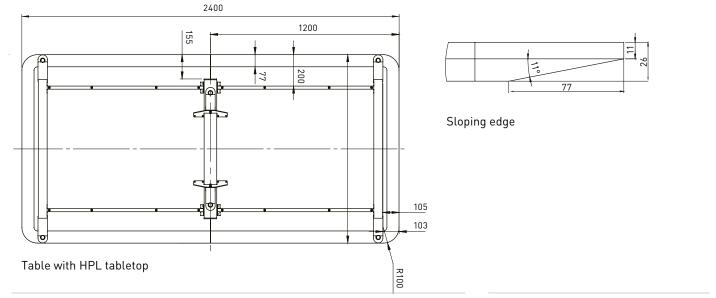


Table with HPL tabletop







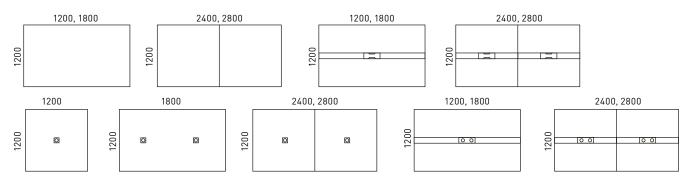
## **MATERIALS**

- Melamine: M1 (white), M1D2 (white with amber oak edges), N (grey);
- HPL: M1B02 (white with white painted edges), M1B01 (white with black painted edges), L6B01 (black with black painted edges);
- Metal: E (white), A (black), M (metallic), T1 (dark grey);
- Solid wood: W2 (ash stained light grey).

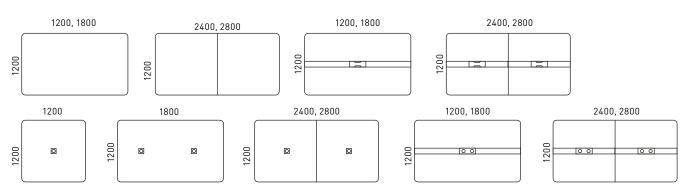
## **GUARANTEE**

• 5 years

# **RANGE**



Meeting tables with melamine tabletop



Meeting tables with HPL tabletop











# ORDERING EXAMPLE

